Adventurer





Why Adventurer?

- Corian® countertops and mosaic tile backsplash
- Powered king bed (37F, 38Q)
- Infotainment Center with Rand McNally RV GPS and dual touchscreen monitors
- Blu-ray™ Home Theater Sound System
- TrueAir® maximum comfort air conditioning
- Powered patio awning with LED lighting
- Motoraid supplemental hot water and heating system
- Available solar panel/ battery charger
- Available JBL® Premium Cab Sound System



Class A in Every Detail

The Adventurer® brings a true luxury motorhome experience to the Class A gas market. Three floorplans, ranging from 35 to 38 feet, are loaded with amenities and smart features that make life on the road more enjoyable, such as Corian® countertops, MCD solar/blackout roller shades, and TrueAir® maximum comfort air

conditioning. The exterior is also a feast for the eyes with multiple full-body paint selections, stylized aluminum wheels and chrome accents. Each floorplan has expansive storage—both inside and out—and three slideouts to expand your living space. Make your move to the head of the class in a new Adventurer.



Recognized Quality

The Recreation Vehicle Dealer Association annually rates RV manufacturers and awards the Quality Circle Award to manufacturers that provide exceptional products, service and support. Winnebago Industries is proud to be the only manufacturer that has received this award every year since its inception.





The 35P features a traditional layout with a Rest Easy® sofa facing the BenchMark® full-comfort dinette. The 37F replaces the dinette with a Glide & Dine™ dining table and chairs connected to a buffet with a retractable HDTV. For the maximum lounging experience, select the 38Q with the Rest Easy Extendable Sectional Sofa that faces the full-featured entertainment center with an electric fireplace. A moveable hoop-base lounge chair in the 37F and 38Q provide additional seating flexibility. Four new interior décor options make you feel at home while the TrueAir maximum comfort air conditioning keeps you cool all summer long.

























37F HDTV

















The Adventurer galley is a Class A triumph with Corian solid-surface, high-gloss countertops, a decorative backsplash, and a host of appliances carefully selected for their quality and style. This includes a microwave/convection oven that cooks and browns like a traditional oven and a gorgeous residential French door refrigerator/freezer (standard 38Q/available 37F). The full-wall slideouts (NA 38Q) provide plenty of workspace and incorporate an impressive amount of storage that you've always wanted in a motorhome.































You will have a hard time finding a more engaging entertainment hub in a motorhome than the Adventurer's Infotainment Center featuring Rand McNally RV GPS. In addition to turn-by-turn directions, the Infotainment Center comes with two monitors to give you control over the AM/FM stereo, connected Bluetooth® devices, and a host of other features that make travel more enjoyable. Add the available 11-speaker JBL® Premium Cab Sound System for precision-tuned sound throughout the coach. You'll also enjoy cab creature comforts such as power-adjustable Ultraleather cab seats, a passenger workstation, and an MCD solar/blackout powered front shade.

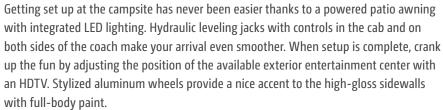






















Fiberglass Roof

The crowned. one-piece fiberglass roof is backed by a 10-year limited parts-and-labor roof skin warranty.

Thermo-Panel® Sidewalls By layering fiberglass and high-density block foam insulation with welded aluminum support structures, we create some of the industry's strongest, most durable and lightweight sidewalls.

> **E-Coating** An electrodeposition coating helps protect critical steel components.

Solid Framework Structural extruded aluminum creates an extremely strong and solid structural framework.

Laser-Cut Tubing

Precision laser cutters create precise joints in structural steel that are stronger and require less



Interlocking Joints

Specially engineered interlocking joints connect the floor, sidewalls and roof where competitors often rely on simple screws to bear the weight.





Every coach—from our smallest Class C to our largest diesel-pusher model—is built to Winnebago's® legendary SuperStructure® construction design. It's a process developed and refined over more than 50 years of building some of the strongest, most durable coaches in the industry.



TESTING Before rolling out of our factories, every coach undergoes an extensive 113-point inspection. Each coach also passes a high-pressure water test that simulates rain at a rate of 50-inches per hour to check for leaks. During the design process, our computer simulations, physical testing center, and rigorous test track ensure each model is built to last.

DETAILS At Winnebago, we treat the features you can't see with the same care as the ones you can. Look in the access panels of some of our competitors' coaches and you'll see loose insulation and wires haphazardly strewn about. Winnebago maintains a clean fit and finish throughout so your coach will last for the long haul.

BUILT IN-HOUSE We key

SE We process and finish key aluminum parts.

We rotocast our own plastic components. In fact, we manufacture most of our own parts so they are designed to fit the space, rather than fitting the space to an awkward off-the-shelf component size.





















W

Visit **BetterBuiltRVs.com** to gain real insight into what goes into a Winnebago motorhome.

TAKE A TOUR We're proud of our processes, state-of-the-art facilities, and the people who make Winnebago number one. We invite you to visit our complex in Forest City, lowa, for a firsthand look at

the dedication and technology behind every motorhome we build.

Call **(641) 585-6936** or **(800) 643-4892** or visit us online at **WinnebagoInd.com/company/visit** for more information.











Brooklyn











Ultraleather

Feature Fabric

Bedspread

Corian Countertop (Galley)

Vinyl Flooring



Coffee-Glazed Vienna Maple



Coffee-Glazed Honey Cherry



Glazed Driftwood





Greenwich











Ultraleather

Feature Fabric

Bedspread

Corian Countertop (Galley)

Vinyl Flooring



Coffee-Glazed Vienna Maple



Coffee-Glazed Honey Cherry



Glazed Driftwood





Manhattan











Ultraleather

Feature Fabric

Bedspread

Corian Countertop (Galley)

Vinyl Flooring



Coffee-Glazed Vienna Maple



Coffee-Glazed Honey Cherry



Glazed Driftwood





Tribeca











Ultraleather

Feature Fabric

Bedspread

Corian Countertop (Galley)

Vinyl Flooring



Coffee-Glazed Vienna Maple



Coffee-Glazed Honey Cherry



Glazed Driftwood





Full-body paint comes standard in the style of your choice.



Amber FULL-BODY PAINT





Pewter Pearl FULL-BODY PAINT





WINNEBASO

Full-body paint comes standard in the style of your choice.



Sandstone FULL-BODY PAINT



SapphireFULL-BODY PAINT

Titanium FULL-BODY PAINT

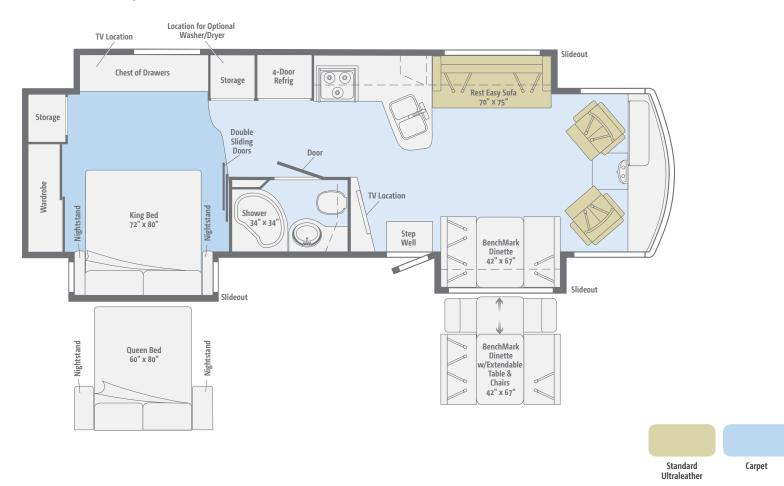






35P

The full-wall slideout makes room for a large L-shaped galley and plenty of bedroom storage with space for an available washer/dryer.



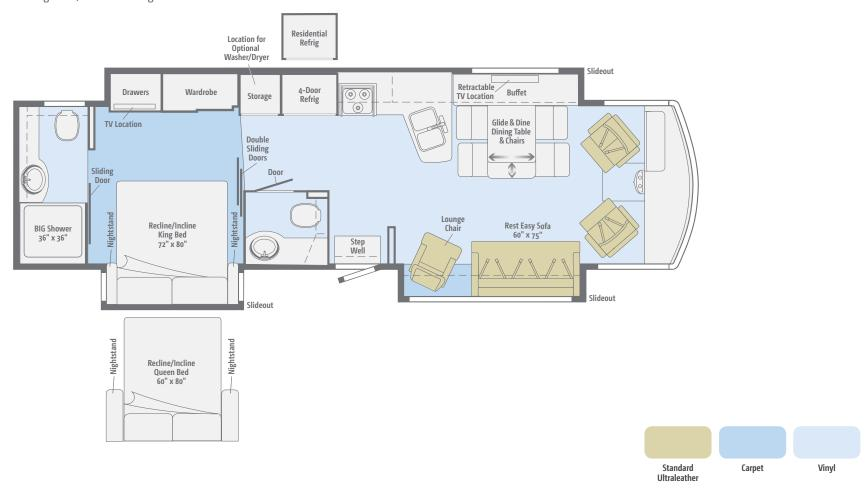
Vinyl





37F

Go big with a powered king bed, 1.5 bathrooms, the exclusive BIG Shower, and a full-wall slide housing a dining table/buffet with a giant retractable HDTV.

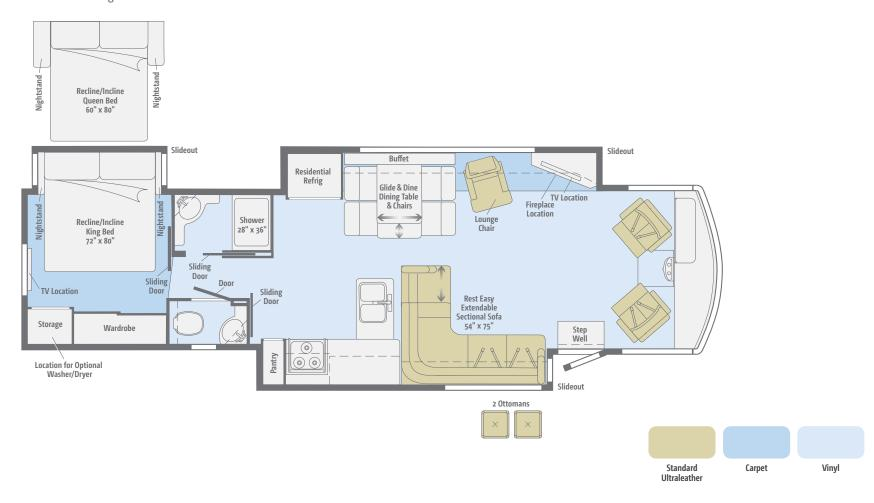






38Q

The Rest Easy Extendable Sectional Sofa, reclining lounge chair, and Ultraleather cab seats come together to form the ultimate lounge.





Adventurer Specifications



Weights & Measures	35P	37F	38Q
Length	35'6"	37'6"	38'8"
Exterior Height ¹	12'5" ^A /12'6" ^B	12'6"	12'6"
Exterior Width ²	8'5.5"	8'5.5"	8'5.5"
Exterior Storage ³ (cu. ft.)	125.5	121.7	121.9
Awning Length	17'	18'	14'
Interior Height	7'	7'	7'
Interior Width	8'0.5"	8'0.5"	8'0.5"
Freshwater Tank Capacity ⁴ (gal.)	78	78	63
Water Heater Capacity (gal.)	10	10	10
Holding Tank Capacity - Black/Gray ⁴ (gal.)	43/57	52/71	75/79
LP Capacity ⁵ (gal.)	28	28	28
Fuel Capacity (gal.)	80	80	80
GCWR ⁶ (lbs.)	26,000 ^A /30,000 ^B	30,000 ^B	30,000 °
GVWR (lbs.)	22,000 ^A /24,000 ^B	24,000 ^B	26,000 °
GAWR - Front (lbs.)	8,000 ^A /9,000 ^B	9,000 ^B	9,000 °
GAWR - Rear (lbs.)	15,000 ^A /15,500 ^B	15,500 [₿]	17,500 °
Wheelbase	228"	248"	248"
Seating Capacity	7	5	4
A Ford F53 22,000-lb. Chassis w/22.5" tires B Ford F53 24,000-lb. Chassis w/22.5" tires C Ford F53 26,000-lb. Chassis w/22.5" tires			

Ford® F53 Chassis

22,000-lb. Chassis 6.8L V10 SEFI Triton® engine, TorqShift[™] 6-speed automatic overdrive **transmission** w/tow/haul, Hydro-Max brakes w/4-wheel ABS, 175-amp. alternator (35P)

24.000-lb. chassis (37F)

26,000-lb. chassis (38Q)

7-pin trailer wiring

Trailer hitch⁶ 5,000-lb. drawbar/500-lb. maximum vertical tongue weight

Stylized aluminum wheels

Hydraulic leveling jacks w/3-position controls

OPTIONAL EQUIPMENT

24,000-lb. chassis (35P)

Rear valve stem extensions

Cab Conveniences

Infotainment Center with Rand McNally RV **GPS** 10.4" touch screen color monitor w/split screen function, 2nd monitor, Rand McNally RV GPS safe & easy routing, amenities & tools, trips & content, turn-by-turn voice guidance, AM/FM radio, handheld remote, SiriusXM™ (subscription not included), compass, outside temperature, iPod/iPhone® audio integration, Bluetooth,™ color rearview camera

Chassis/house battery radio power switch

Cab seats adjustable armrests, fixed lumbar support, multi-adjustable slide/recline/swivel

6-way power driver seat

3-point seat belts

Defroster fans

Cruise control

12-volt powerpoints

Map lights

Power steering w/tilt wheel

Dash workstation

Power mirrors w/defrost and sideview cameras

MCD solar/blackout powered front shade

Privacy curtain driver and passenger windows

Solar shades driver and passenger windows

Convenience tray (engine cover)

Passenger-side curb view window

Instrument panel

Cab sound control package

Motor cover

Trim panel

OPTIONAL EQUIPMENT

Passenger seat w/footrest

JBL premium audio tuned 360-watt amplifier w/11 speakers including subwoofer

Interior

Dining table/buffet/chairs w/retractable 48" HDTV

Entertainment center w/48" HDTV (35P, 38Q)

Amplified digital HDTV antenna system

Blu-ray™ Home Theater Sound System amplifier, CD/ DVD player, iPhone®/iPod dock w/video, receiver, 5 speakers, and subwoofer

OnePlace® systems center

Satellite system ready (lounge and bedroom)

MCD solar/blackout roller shades (in select areas)

Contour[™] **windows** frameless, dual-paned

LED ceiling and accent lighting

Soft vinyl ceilings

HDMI Matrix central video selection system

Powered ventilator fan (gallev)

Powered roof vent(s) (bath)

Washer/dryer prep

Electric fireplace (38Q)

Assist bar

OPTIONAL EQUIPMENT

Rest Easy® sectional sofa, dual control (38Q)

Rest Easy sofa, dual control (35P, 37F)

Winegard Trav'ler® automatic HDTV antenna system

Stackable washer/dryer

Lounge chair (37F, 38Q)

Vinyl floor covering throughout

Ottomans (2) (380)

Galley

Corian® solid-surface high-gloss countertop, flip-up extension, and decorative backsplash

Microwave/convection oven w/range fan and touch controls

3-burner range top w/storage below

Corian sink and range covers

4-door 2-way refrigerator/freezer w/icemaker (35P.

French door residential refrigerator, counter-depth, stainless steel, interior water dispenser, icemaker, and glide-out bottom drawer freezer (380)

Cold water filtration system

Pantry (38Q)

OPTIONAL EQUIPMENT

French door residential refrigerator, counter-depth, stainless steel, interior water dispenser, icemaker, and glide-out bottom drawer freezer (37F) (includes 4 AGM batteries)

3-burner range w/oven

Bath

Textured glass shower door

Flexible showerhead

Corian countertop w/decorative backsplash

Skylight (35P)

Water pump switch(es)

Porcelain toilet w/foot pedal and sprayer

Electric toilet (37F rear bath)

Linen cabinet (35P. 37F)

Medicine cabinet





Robe hook(s) (35P)

Tissue holder

Towel bar(s)

Towel ring(s)

Bedroom

Powered king bed w/InnoMax® Natural Reserve Freedom Air mattress w/remotes (37F, 38Q)

King bed w/innerspring mattress (35P) (storage below)

28" HDTV (37F)

32" HDTV (35P, 38Q)

Bedspread, pillow shams, and pillows

Ceiling fan

Headboard

OPTIONAL EQUIPMENT

King InnoMax® Natural Reserve Freedom Air mattress w/remotes (35P)

Queen InnoMax® Natural Reserve Freedom Air mattress w/remotes (35P)

Queen bed w/innerspring mattress (35P) (storage below)

Powered queen bed w/InnoMax® Natural Reserve Freedom Air mattress w/remotes (37F, 38Q)

Vinyl tile throughout (slideouts carpeted)

Exterior

Driver's side service light

TriMark® KeyOne™ lock system

Lower front protective mask

Porch light w/interior switch

Automatic entrance steps

Powered entrance awning (38Q)

Powered patio awning w/LED lighting and metal wrap

Ladder

Front and rear mud flaps

Lighted storage compartments (in select compartments)

OPTIONAL EQUIPMENT

Exterior Entertainment Center 32" HDTV

Heating & Cooling System

40,000 BTU low-profile 2-speed furnace

TrueAir® Maximum Comfort A/C 2-13,500 BTU, low-profile air conditioners w/heat pumps

Electrical System

AC/DC distribution system

45-amp. converter/charger (35P)

Service Center cable TV input, 50-amp. power cord, QuickPort® service connection hatch, portable satellite dish hookup

Cummins Onan® Energy Command $^{\scriptscriptstyle{\text{TM}}}$ automatic generator start system

Exterior AC duplex receptacle

5,500-watt Cummins Onan Marquis Gold™ generator

1.000-watt inverter (35P)

2,000-watt inverter/charger (37F, 38Q)

PowerLine® Energy Management System

Auxiliary start circuit

2 deep-cycle Marine/RV Group **31** batteries (35P, 37F)

4 deep-cycle Marine/RV sealed AGM batteries (38Q)

Battery disconnect systems (coach and chassis)

Automatic dual-battery charge control

Generator/shoreline automatic changeover switch

Exterior antenna jack

OPTIONAL EQUIPMENT

100-watt solar panel/battery charger 300-watt solar panel/battery charger

Plumbing System

LPG accessory connection (patio area)

Service Center QuickPort service connection hatch, exterior wash station w/pump switch, pressurized city water hookup w/diverter valve, drainage valves, 10' sewer hose

Black tank flushing system

Permanent-mount LP tank w/gauge

TrueLevel[™] holding tank monitoring system

On-demand water pump

Heated holding tank compartment

Winterization Package water heater bypass valve and siphon tube

10-gallon water heater 110-volt/LP w/motoraid auxiliary hot water supply system and auxiliary auto heater

Gravity water tank fill w/lockable door

Safety

Child seat tether anchor (dinette) (35P)

LP, smoke, and carbon monoxide detectors

10 BC fire extinguisher

Ground fault interrupter

Fog lamps

High-mount brake lamps

Warranty⁷

12-month/15,000-mile basic limited warranty⁸
36-month/36,000-mile limited warranty on structure⁸
10-year limited parts-and-labor warranty on roof skin⁸

FOOTNOTES

- The height of each model is measured to the top of the tallest standard feature and is based on the curb weight of a typically equipped unit. The actual height of your vehicle may vary by several inches depending on chassis or equipment variations. Please check with your dealer for further information.
- Floorplans feature a wide-body design over 96." In making your purchase decision, you should be aware that some states restrict access on some or all state roads to 96' in body width. Before making your purchase decision, you should confirm the road usage laws in the states of interest to you.
- The load capacity of your motorhome is designated by weight, not by volume, so you cannot necessarily use all available space when loading your motorhome.
- Capacities are based on measurements prior to tank installation. Slight capacity variations can result due to installation applications.
- Capacities shown are tank manufacturer's listed water capacity (W.C.). Actual filled LP capacity is 80% of listing due to overfilling prevention device on tank.
- Actual towing capacity is dependent on your particular loading and towing circumstances which includes the GVWR, GAWR, and GCWR as well as adequate trailer brakes. Please refer to the Operator's Manual of your vehicle for further towing information.
- 7. See separate chassis warranty.
- 8. See your dealer for complete warranty information.

NA Not Available

Not all items available in combination. See dealer for details.

Winnebago's* continuing program of product improvement makes specifications, equipment, model availability, and prices subject to change without notice. Published content reflects the most current product information at time of printing. Please consult your dealer for individual vehicle features and specifications.















Let us host Adventure



WGOAdventures.com





From RV to personal insurance, Winnebago RV Insurance can provide all the coverage and services you need to feel at home on the road.

For more information: (800) 642-4892

Connect with Winnebago (Click one of the following)











Welcome to GoLife!

Visit our lifestyle blog for motorhome news, personal travelogues, and community stories.

WinnebagoLife.com



PREFERRED CARE PROGRAM

We back our motorhomes with best-in-class support both before and after the sale:

- 12-month/15,000-mile basic limited warranty
- 36-month/36,000-mile limited warranty on structure
- 10-year limited parts-and-labor warranty on fiberglass roof
- Complimentary 24-hour roadside assistance program



- TripSaver® Fast Track
 Parts guarantees that
 in-stock warranty parts
 ship directly to your
 dealer within 24 hours
- National dealer service network

For more information: WGOService.com







Join the Club, Join the Fun

Here's the perfect way to begin your life on the road as the owner of a new Winnebago – by joining the exclusive WIT Club. Start your adventure with other fun-loving WIT Club members from across the country and get the most out of your new Winnebago motorhome.



Members enjoy:

- Caravans and rallies
- Newsletters
- Local and state group activities
- RV travel benefits

See more at WITClub.com



Grand National Rally

Each year, thousands of Winnebago owners descend upon Forest City, Iowa. Rally-goers enjoy an unforgettable week reconnecting with friends, taking tours, participating in activities, and more. Join the adventure next July!

WINNEBAGO

CONTACT US

GENERAL INQUIRIES

Corporate Switchboard (641) 585-3535

CURRENT PRODUCT OWNER AND SERVICE-RELATED INQUIRIES

(800) 537-1885 or@winnebagoind.com

NEW VEHICLE SALES INQUIRIES

sales@winnebagoind.com

FAX

(641) 585-6966

POSTAL ADDRESS

Winnebago Industries, Inc. P.O. Box 152 Forest City, IA 50436

STREET ADDRESS

Winnebago Industries, Inc. 605 West Crystal Lake Road Forest City, IA 50436